# Cherd Training ebook

## Chords & progressions illustrated with chord diagrams

GUITAR CHORD.ORG

## The Chord Training ebook

AN EBOOK FROM GUITAR-CHORD.ORG

Copyright © 2023 Guitar-chord.org.

All Rights Reserved. No part of this publication may be reproduced in any form or by any means without permission from the publisher except for personal use.

### Table of contents

C Major

D Major

E Major

G Major

A Major

C Minor


D Minor

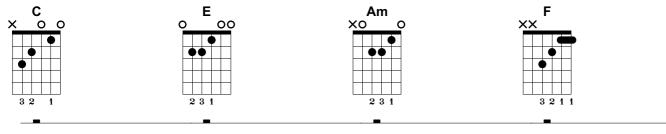
E Minor

A Minor

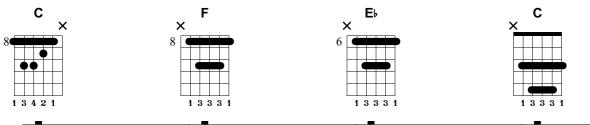
#### C major chord progressions

Warm-up vamp. The concept of common finger: don't lift the fingers on the 4th or 2nd string




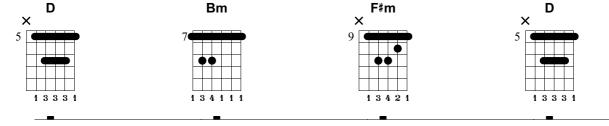


The C major as bar chord with two shapes in action




#### D major chord progressions

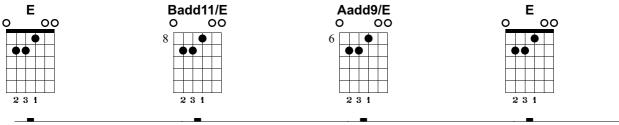




#### E major chord progressions

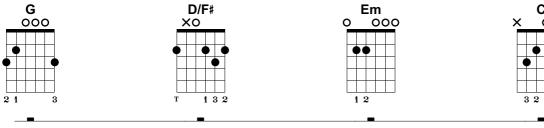
Warm-up vamp. The concept of common finger: don't move the finger on the 3rd string



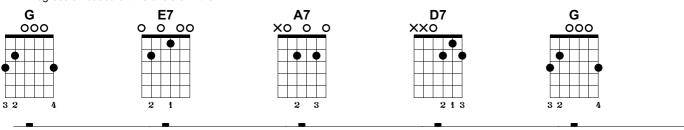


#### G major chord progressions

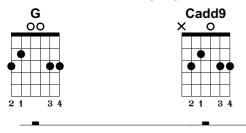
Warm-up vamp. The concept of common finger: don't move the finger on the 5th string G Em Em G 000 000 000 000 0 O 3 2 4 23 3 2 4 23 Cadence in G major G D G 000 000 С 32 32 4 32 1 132 4 D with F# in the bass between G and Em creates a descending bass line

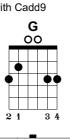


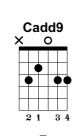
Progression based on the circle of fifths



A common alternative fingering for the G chord, which suits well with Cadd9

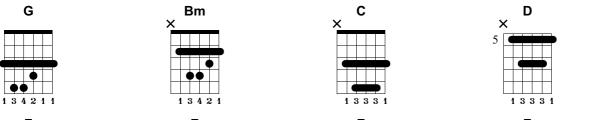




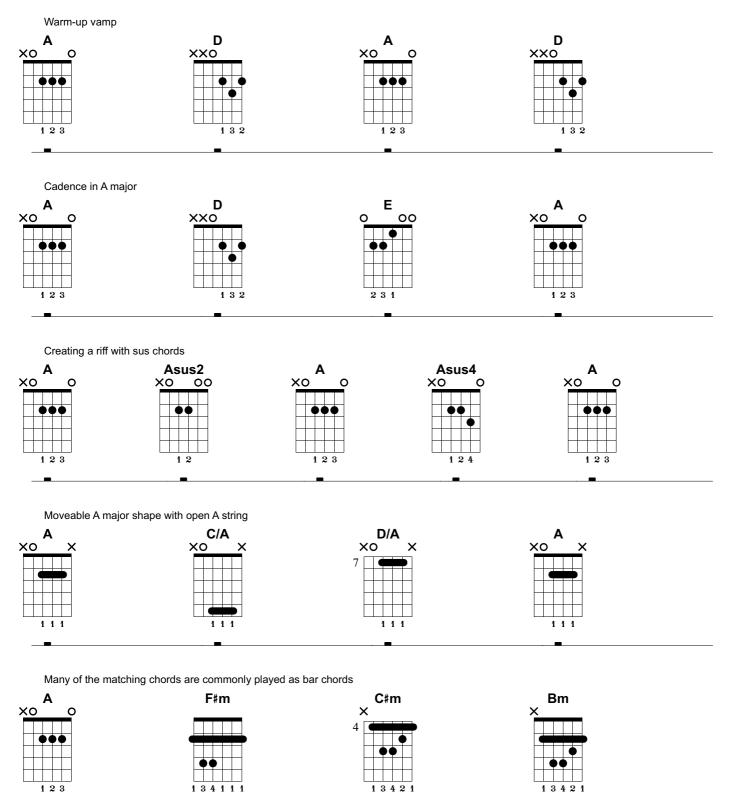


1

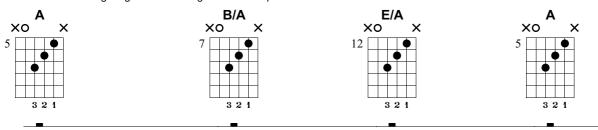
The G major as bar chord with the bass on the 6th string



#### A major chord progressions



Alternative fingering and combining movable shape

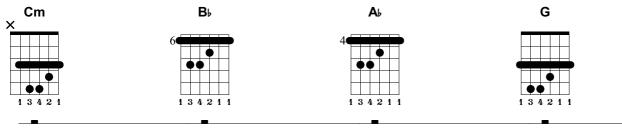


#### **C** minor chord progressions

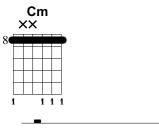
Warm-up vamp. Bar shape with the bass note on the 5th string is the most common fingering for the C minor chord



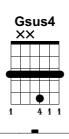
G major include notes that matches both C minor harmonic and melodic scales

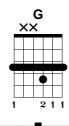


Chords suitable for fingerpicking style. Gsus4 resolves into G

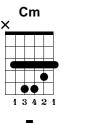


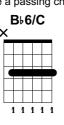




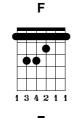


The index bar finger can create a passing chord between Cm and Bb

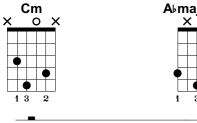


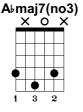


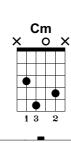


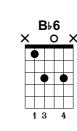


Alternative fingering for C minor with an open G-string

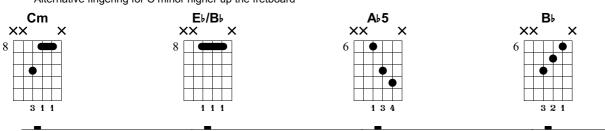




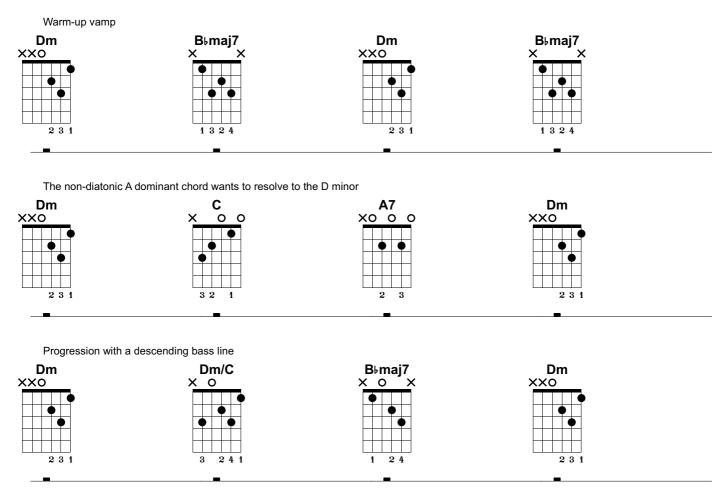




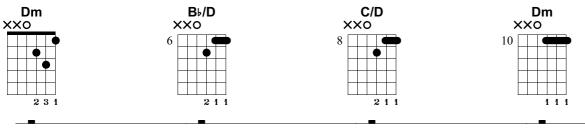
Alternative fingering for C minor higher up the fretboard



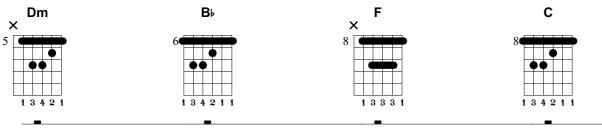
#### D minor chord progressions



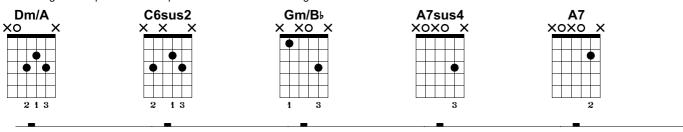
Using the open D-string as pedal point and including an alternative fingering for the Dm higher on the fretboard



The D minor as bar chord with the bass on the 5th string

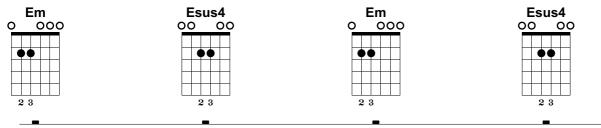


Using two shapes in different positions create chord voicings

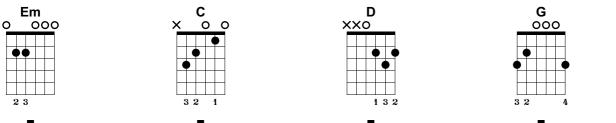


#### **E** minor chord progressions

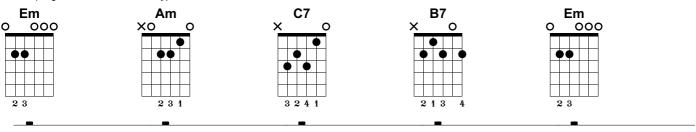
Warm-up vamp. The concept of groupings: move the middle and ring fingers together



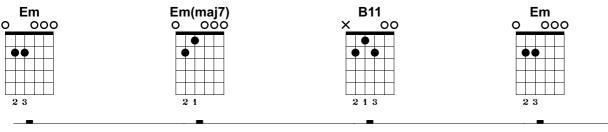
C, D and G are common chords in progressions in the E minor key



A progression that also is a typical blues turnaround

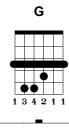


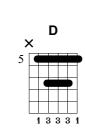
The concept of common finger: don't move the finger on the 5th string



The E minor as bar chord with the bass on the 5th string



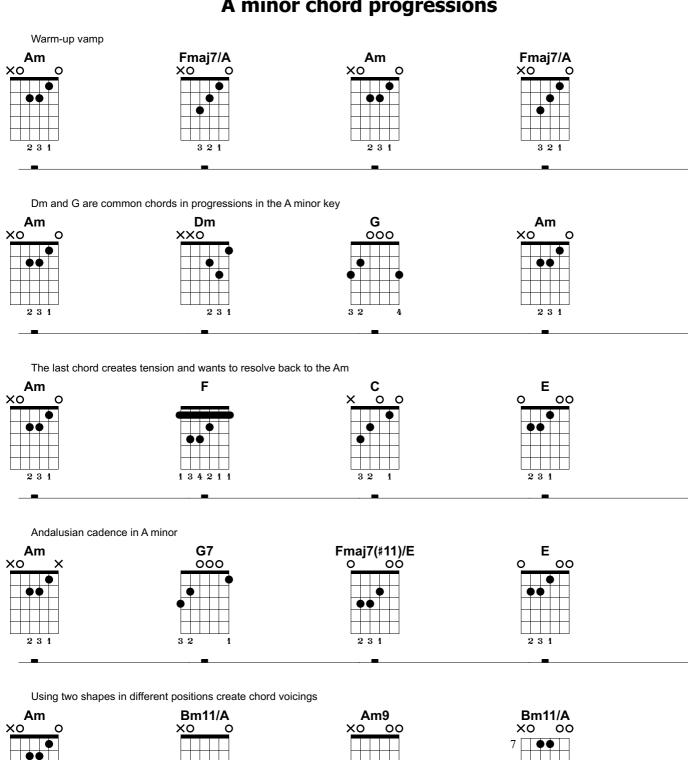




Alternative fingering for E minor higher up the fretboard



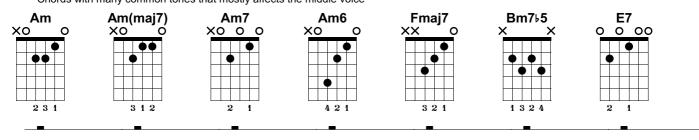
#### A minor chord progressions



Chords with many common tones that mostly affects the middle voice

231

231



23

23

More eBooks

<u>Check out the collection of eBooks</u> with guitar instructions